Public Document Pack

Overview and Scrutiny Management Committee

Thursday 1 December 2016 at 10.00 am

To be held at the Town Hall, Pinstone Street, Sheffield, S1 2HH

The Press and Public are Welcome to Attend

Membership

Councillors Tony Damms (Chair), Ian Auckland, Steve Ayris, John Booker, Douglas Johnson, George Lindars-Hammond, Pat Midgley, Helen Mirfin-Boukouris, Josie Paszek, Ian Saunders and Steve Wilson

Substitute Members

In accordance with the Constitution, Substitute Members may be provided for the above Committee Members as and when required.



PUBLIC ACCESS TO THE MEETING

The Overview and Scrutiny Management Committee comprises the Chairs and Deputy Chairs of the four Scrutiny Committees. Councillor Cate McDonald Chairs this Committee.

Remit of the Committee

- Effective use of internal and external resources
- Performance against Corporate Plan Priorities
- Risk management
- Budget monitoring
- Strategic management and development of the scrutiny programme and process
- Identifying and co-ordinating cross scrutiny issues

A copy of the agenda and reports is available on the Council's website at www.sheffield.gov.uk. You can also see the reports to be discussed at the meeting if you call at the First Point Reception, Town Hall, Pinstone Street entrance. The Reception is open between 9.00 am and 5.00 pm, Monday to Thursday and between 9.00 am and 4.45 pm. on Friday. You may not be allowed to see some reports because they contain confidential information. These items are usually marked * on the agenda.

Members of the public have the right to ask questions or submit petitions to Scrutiny Committee meetings and recording is allowed under the direction of the Chair. Please see the website or contact Democratic Services for further information regarding public questions and petitions and details of the Council's protocol on audio/visual recording and photography at council meetings.

Scrutiny Committee meetings are normally open to the public but sometimes the Committee may have to discuss an item in private. If this happens, you will be asked to leave. Any private items are normally left until last. If you would like to attend the meeting please report to the First Point Reception desk where you will be directed to the meeting room.

If you require any further information about this Scrutiny Committee, please contact Diane Owens, Policy and Improvement Officer, on 0114 27 35065 or email diane.owens@sheffield.gov.uk

FACILITIES

There are public toilets available, with wheelchair access, on the ground floor of the Town Hall. Induction loop facilities are available in meeting rooms.

Access for people with mobility difficulties can be obtained through the ramp on the side to the main Town Hall entrance.

OVERVIEW AND SCRUTINY MANAGEMENT COMMITTEE AGENDA 1 DECEMBER 2016

Order of Business

1. Welcome and Housekeeping Arrangements

2. Apologies for Absence

5. Exclusion of Public and Press

To identify items where resolutions may be moved to exclude the press and public

4. Declarations of Interest

Members to declare any interests they have in the business to be considered at the meeting

5. Public Questions and Petitions

To receive any questions or petitions from members of the public

6. Customer Experience Strategy

Report of the Director of Human Resources and Customer Services

7. Performance Review - December 2016

Report of the Director of Policy, Performance and Communications

8. Issues to Raise from Other Scrutiny Committees

Scrutiny Committee Chairs to raise any issues relating to their respective Committees

9. Work Programme 2016/17

Report of the Policy and Improvement Officer

10. Date of Next Meeting

The next meeting of the Committee will be held on Thursday, 23rd February, 2017, at 10.00 am, in the Town Hall



ADVICE TO MEMBERS ON DECLARING INTERESTS AT MEETINGS

If you are present at a meeting of the Council, of its executive or any committee of the executive, or of any committee, sub-committee, joint committee, or joint sub-committee of the authority, and you have a **Disclosable Pecuniary Interest** (DPI) relating to any business that will be considered at the meeting, you must not:

- participate in any discussion of the business at the meeting, or if you become aware of your Disclosable Pecuniary Interest during the meeting, participate further in any discussion of the business, or
- participate in any vote or further vote taken on the matter at the meeting.

These prohibitions apply to any form of participation, including speaking as a member of the public.

You must:

- leave the room (in accordance with the Members' Code of Conduct)
- make a verbal declaration of the existence and nature of any DPI at any
 meeting at which you are present at which an item of business which affects or
 relates to the subject matter of that interest is under consideration, at or before
 the consideration of the item of business or as soon as the interest becomes
 apparent.
- declare it to the meeting and notify the Council's Monitoring Officer within 28 days, if the DPI is not already registered.

If you have any of the following pecuniary interests, they are your **disclosable pecuniary interests** under the new national rules. You have a pecuniary interest if you, or your spouse or civil partner, have a pecuniary interest.

- Any employment, office, trade, profession or vocation carried on for profit or gain, which you, or your spouse or civil partner undertakes.
- Any payment or provision of any other financial benefit (other than from your council or authority) made or provided within the relevant period* in respect of any expenses incurred by you in carrying out duties as a member, or towards your election expenses. This includes any payment or financial benefit from a trade union within the meaning of the Trade Union and Labour Relations (Consolidation) Act 1992.

*The relevant period is the 12 months ending on the day when you tell the Monitoring Officer about your disclosable pecuniary interests.

- Any contract which is made between you, or your spouse or your civil partner (or a body in which you, or your spouse or your civil partner, has a beneficial interest) and your council or authority –
 - under which goods or services are to be provided or works are to be executed; and
 - which has not been fully discharged.

- Any beneficial interest in land which you, or your spouse or your civil partner, have and which is within the area of your council or authority.
- Any licence (alone or jointly with others) which you, or your spouse or your civil
 partner, holds to occupy land in the area of your council or authority for a month
 or longer.
- Any tenancy where (to your knowledge)
 - the landlord is your council or authority; and
 - the tenant is a body in which you, or your spouse or your civil partner, has a beneficial interest.
- Any beneficial interest which you, or your spouse or your civil partner has in securities of a body where -
 - (a) that body (to your knowledge) has a place of business or land in the area of your council or authority; and
 - (b) either -
 - the total nominal value of the securities exceeds £25,000 or one hundredth of the total issued share capital of that body; or
 - if the share capital of that body is of more than one class, the total nominal value of the shares of any one class in which you, or your spouse or your civil partner, has a beneficial interest exceeds one hundredth of the total issued share capital of that class.

If you attend a meeting at which any item of business is to be considered and you are aware that you have a **personal interest** in the matter which does not amount to a DPI, you must make verbal declaration of the existence and nature of that interest at or before the consideration of the item of business or as soon as the interest becomes apparent. You should leave the room if your continued presence is incompatible with the 7 Principles of Public Life (selflessness; integrity; objectivity; accountability; openness; honesty; and leadership).

You have a personal interest where -

- a decision in relation to that business might reasonably be regarded as affecting
 the well-being or financial standing (including interests in land and easements
 over land) of you or a member of your family or a person or an organisation with
 whom you have a close association to a greater extent than it would affect the
 majority of the Council Tax payers, ratepayers or inhabitants of the ward or
 electoral area for which you have been elected or otherwise of the Authority's
 administrative area, or
- it relates to or is likely to affect any of the interests that are defined as DPIs but are in respect of a member of your family (other than a partner) or a person with whom you have a close association.

Guidance on declarations of interest, incorporating regulations published by the Government in relation to Disclosable Pecuniary Interests, has been circulated to you previously.

You should identify any potential interest you may have relating to business to be considered at the meeting. This will help you and anyone that you ask for advice to fully consider all the circumstances before deciding what action you should take.

In certain circumstances the Council may grant a **dispensation** to permit a Member to take part in the business of the Authority even if the member has a Disclosable Pecuniary Interest relating to that business.

To obtain a dispensation, you must write to the Monitoring Officer at least 48 hours before the meeting in question, explaining why a dispensation is sought and desirable, and specifying the period of time for which it is sought. The Monitoring Officer may consult with the Independent Person or the Council's Audit and Standards Committee in relation to a request for dispensation.

Further advice can be obtained from Gillian Duckworth, Director of Legal and Governance on 0114 2734018 or email gillian.duckworth@sheffield.gov.uk.

This page is intentionally left blank



Report to Overview & Scrutiny Management Committee 1st December 2016

Report of: Sue Palfreyman – Head of Customer Services and Julie

Toner Director of Human Resources and Customer

Services (Sponsor)

Subject: Customer Experience Strategy

Author of Report: Tina Keyworth, 07900 608373

tina.keyworth@sheffield.gov.uk

Summary:

The Overview and Scrutiny Management Committee have asked to be briefed on the Customer Experience Programme, to understand and be able to comment on the Customer Experience Strategy and to be brought up-to-date with the Programme.

The Customer Experience Strategy focuses on delivering the part of the Corporate Plan which refers to Sheffield City Council being 'an in touch organisation' and sets out our intentions and direction to achieve an improved customer experience.

A presentation re-capping on the background and describing the enablers the Programme will deliver will be given to the Committee on the day.

Type of item: The report author should tick the appropriate box

Other	
Briefing paper for the Scrutiny Committee	X
Call-in of Cabinet decision	
Community Assembly request for scrutiny	
Full Council request for scrutiny	
Cabinet request for scrutiny	
Performance / budget monitoring report	
Statutory consultation	
Informing the development of new policy	
Reviewing of existing policy	

The Scrutiny Committee is being asked to:

The Committee is being asked to provide their comments and views on the Customer Experience Strategy and the enablers being delivered by the Customer Experience Programme.

Background Papers:

None

Category of Report: OPEN

Report of the Director of Human Resources and Customer Services

Title of report: Customer Experience Strategy

1. Introduction/Context

- 1.1 The Overview and Scrutiny Committee have asked to be briefed on the Customer Experience Programme, to understand and be able to comment on the Customer Experience Strategy and to be brought up-to-date with the Programme.
- 1.2 See Appendix 1 Customer Experience Strategy. This strategy focuses on delivering the part of the Corporate Plan which refers to Sheffield City Council being 'an in touch organisation' and the strategy sets out our intentions and direction to achieve an improved customer experience.
- 1.3 A presentation re-capping on the background and describing the enablers the Programme will deliver will be given to the Committee on the day

2. Recommendation

2.1 The Committee is being asked to provide their comments and views on the Customer Experience Strategy and the enablers being delivered by the Customer Experience Programme which will be covered in a presentation to be given to the Committee at the meeting.

3. Appendix 1

3.1 See separate PDF document – Customer Experience Strategy

Customer Experience



Services and customers working together

Our approach to becoming a more in-touch organisation



CONTENTS

Introduction	3
Our Vision	5
Our Customer Experience - Now and in the Future	6
The Customer Experience Strategy at a Glance	11
Our Approach	12



INTRODUCTION

This Customer Experience Strategy focuses on delivering the part of the Corporate Plan which refers to Sheffield City Council being an 'in-touch organisation'. More specifically it looks at how we should design our services in the future, working with our customers and our partners, to make sure that all services meet the diverse needs of individuals in Sheffield.

The Customer Experience Strategy does not aim to set out all the ways the Council engages with our customers although, as stated in the Corporate Plan, we will continue our commitment to make sure that local people are informed of and able to influence decisions that affect them and their families.

We want to make sure that we are 'in-touch' with our customers and that we design our services around their needs, and manage our customer relationships successfully.

The Customer Experience Strategy has been developed in line with several key corporate objectives:

- To be an in-touch organisation to listen and be responsive, so services are designed to meet the increasingly diverse needs of individuals in Sheffield
- To make well informed decisions and changes through business intelligence
- Making changes to the right things in the right way
- To ensure that public services meet people's needs

As part of this, over the next three years we are committed to making services:

- Intelligent we need to make full use of existing information as well as find new sources of information both within the organisation and externally, to inform decision making and to drive service improvement
- **Efficient** we need to continually strive to provide the best value for money, improving or maintaining quality and outcomes, and being as cost effective as possible
- Agile we need to respond quickly to changing circumstances, to take advantage of new opportunities and avoid threats
- Innovative we need to find new approaches, new delivery models and business models – not necessarily 'invented from scratch' but different to what has gone before in Sheffield

Local government has suffered significant cuts to its budgets in recent years. At the same time, demand on local services has increased as a result of the recession, population changes and other pressures.

As a local authority, we need a new approach that allows us to work in partnership with the people of Sheffield to design our services around their changing needs, taking advantage of new technologies whilst also making sure we manage our resources more effectively.

"In summary, the Customer Experience Strategy outlines our approach to a new way of working, in partnership with the people of Sheffield and with other public services."

Page 9



'Customer Experience' is used to describe the relationship a customer has with a business or organisation. In our case it refers to the sum of all experiences our customers have with us, and our focus is specifically around how customers access our services, information, advice or guidance.

At the moment, we know that our customers can contact us in a variety of ways, and the service they receive will vary depending on what service they have accessed, how they have accessed it and the complexity of their enquiry.

This strategy therefore sets out our intentions and direction. It enables us to focus on offering

consistent, flexible and responsive services

that our customers really want, because we have designed each service around the real needs of the customers who are using them. If a customer would prefer to access a service online, then a service should be able to offer that.

As more people want to access services online, we not only need to look at how we improve our online service offer, but also how we help and support people to be more digitally engaged.

Because our customers' needs are constantly changing, it's important that we work with them to design our services around their changing needs on an ongoing basis.



OUR VISION

Making the customer experience consistent, flexible and responsive

We will deliver excellent customer service first time, every time - by providing effective advice and information, and smooth and efficient access to all Council services through the most appropriate channels.

The way we deliver services to customers affects everyone in Sheffield. Our vision is that **customers** are able to interact with us at a time and in a way that suits them. Customers will access the services or help that they need in an easy and efficient way because the Council and partners are working better together.

We want to make sure that we help customers to get what they need at that first point of contact or in as few as possible, and that we keep them regularly updated along the way.

We also want to help and encourage more customers to do more general tasks online to free up our customer facing staff and to reduce costs. We will become a connected, listening, responsive and relevant organisation by designing every service around the needs of the customers who use them and **enabling more customers to help themselves.**

Our knowledge of customers' needs is used to deliver what customers want in the way they want it and as a result, the cost of delivering services reduces as we make better use of technology and on-line services.

The experience for customers feels consistent irrespective of which service they need to contact, and the staff involved in delivering customer service are equipped to do their jobs effectively.

Employees are skilled and trained to help customers and to listen and treat customers with respect and empathy.

Customers feel like the **Council is 'an in-touch organisation'** and the Council is able to focus its finite resources on **those who need it most.**



OUR CUSTOMER EXPERIENCE – NOW AND IN THE FUTURE

What do we know about our customers?

Across the organisation, we currently offer a variety of ways for customers to access our services. Customers can contact us by phone, in person, by letter or e-mail or by logging onto our website. However, service provision can be inconsistent across service areas, expensive, inefficient and not always designed around our customers' needs.

So, we need to understand more about our customers — who they are, where they are, what they want and how they want to access our services - whether they are looking for information, applying for something, reporting something or accessing a more personalised form of support.

Using Experian Mosaic customer insight data and through our own customer research, we have been able to examine more detail about who our main customer groups are and find out more about them.

Segmenting our customers into groups is a helpful way for us to get to know our customers and find out how they like to use and access services. This allows us to look at what support they might require

that suits their specific needs. Behind every customer is an individual, and having customer insight data means we can use that information to tailor our services so that we treat people as individuals and recognise that one size does not fit all.

We know:

- Who our top five customer groups are (i.e. the people who access our services the most at the moment)
- Where these top customers live in the city
- What their preferred ways to access services are – and we know what services they are accessing
- Most importantly, we know that their preferred methods do not always match how we offer the services they want to use
- 80 85% of Sheffield residents use the Internet nearly every day
- 60% of residents who are using the Internet are using Facebook
- 25% of residents using the Internet are also using Twitter



"Experian Mosaic is a powerful cross-channel consumer classification system built for today's multichannel world. It has evolved to help us understand our customers in extraordinary depth and detail, and communicate with them in the most relevant ways."

Our Top Five Customer Groups

Mosaic tells us that we have five main customer groups (these are the top five groups of people who are accessing and using our services now). These groups are given category names according to their shared characteristics. Mosaic describes these top five customer groups as follows:

Rental Hubs: This group contains predominantly young, single people in their 20s and 30s who live in urban locations and rent their homes from private landlords while in the early stages of their careers, or pursuing studies.

Transient Renters: Transient Renters are single people who pay modest rents for low cost homes. Mainly younger people, they are highly transient, often living in a property for only a short length of time before moving on.

Family Basics: This group is made up of families with children who have limited budgets and can struggle to make ends meet. Their homes are low cost and are often found in areas with fewer employment options.

Vintage Value: This group consists of elderly people who mostly live alone, either in social or private housing, often built with the elderly in mind. Levels of independence vary, but with health needs growing and incomes declining, many require an increasing amount of support.

Municipal Challenge: This group are long-term social renters living in low-value multi-storey flats in urban locations, or small terraces on outlying estates. These are challenged neighbourhoods with limited employment options and correspondingly low household incomes.

Our Research

To make sure the Mosaic data was a true reflection of what our Sheffield customers really want we ran some customer research. We asked customers from across the city what they thought about accessing our services now and how they wanted to access our services in the future.

The survey also asked customers for their views on using social media, what they thought about our online offer and how satisfactorily their enquiries were dealt with. Our sample gave us a good idea of all of our customer segments and importantly matched the customer insight data from Experian Mosaic.

All of this research has meant we have been able to build a richer picture of the future needs of Sheffield customers into our strategy. However, that doesn't mean that we've finished talking to customers.

Conversations with our customers need to happen on an on-going basis so that services are truly planning with their customers in mind and considering how their needs may change over time.



What are our customers telling us?

Customers who responded to our survey were from a variety of locations across the city and from all customer segments meaning that the sample

was representative (in particular there was good representation from our top five customer segments).

The way that our customers access our services now does not match their preferences.

How Customers Access our Services Now

What do customers feel about accessing our services now?

Poor • slow • difficult clunky • frustrating untrusting • broken unresponsive • missed unavailable • refused uncaring • lost tedious





ONLINE











Our customer research shows that the two most preferred methods of contacting us are online and by telephone. At the moment, the majority of customer enquiries are made by telephone. Email, face to face and post are less popular channels as customers want to be able to apply for services and look at

information online quickly and conveniently using a device of their choice.

These responses reinforce the need for a quality website where customers are able to conduct their transactions from start to finish online.

How do Customers Want to Access our Services in the Future





THE CUSTOMER EXPERIENCE STRATEGY AT A GLANCE

We want every service to be designed around the needs of their customers. Customer insight information is available that will allow every service to look at the offer they are providing, how this fits for their customers and what improvements can be made.

The design of services is also vital to ensure that customers get what they need in an efficient and effective way. Providing easy access isn't enough on its own.

To deliver an improved customer experience

Right first time problem resolution

Consistent experience

Reducing avoidable contact

Proactive offer of services

Intelligence-led design

Single view of the customer

Self-serve first

Our objectives

Deliver an **excellent customer experience** first time, every time

To use customer insight to deliver services based on customer needs

To provide effective advice and information, and smooth and efficient access to all Council services, through the most appropriate channels

To ensure Sheffield City Council and our partners are joined up in service delivery

To ensure service delivery is providing value for money

To enable customers to help themselves more

To provide more of our services online

To ensure our customers...

Have a **consistent**, **positive experience** when they access our services or contact us

Understand what the Council can and can't do

Are informed and understand our role, our service provision and our procedures for accessing services

Are able to **choose how they access our services** at a time, and in a way that suits them

Trust us and can rely on good information, advice and signposting

Feel valued and are treated fairly, equally and responsibly

Feel empowered to use our services when they need to, but are also helped through early intervention measures

Feel informed on the outcome of their customer queries, or outstanding/ ongoing customer requests

Are able to get involved in how services are offered and feel that their feedback can make a difference

Rate Sheffield City Council highly and talk positively about our services





Right First Time Problem Resolution

The overall customer experience we offer has to focus on understanding the customer's requirements and delivering the outcomes that customers want to see, at the first point of contact. Our aim is to be right first time and for customers to benefit from a quick, efficient and responsive service.

Consistent Experience

We understand that we are a large organisation and that a lack of consistency can be very confusing for customers who are trying to access our services. In future all services will assess their offer against customer expectations and operate to a consistent standard. Our partners will also be expected to provide a consistent experience to customers where it makes sense to do so.

Reducing Avoidable Contact

We will ensure that customers are given the information they need so that they don't have to follow up enquiries unnecessarily. Information needs to be available in a way and at a time that suits customers so they can help themselves, without having to contact us because they can't find what they are looking for.

Proactive Offer of Services

As part of being a modern and efficient organisation our services should all be available in a way that allows customers to access information, advice, guidance and requests for service themselves. Using our knowledge of customers, we need to be able to proactively identify other services that individuals might need. This will allow us to reduce unnecessary demand and to provide support at a time and in a way that will prevent a situation escalating.

Page 17

Intelligence-Led Design

All services can access customer insight data and engage with their customers to design their services around their true needs. We should always design and offer services based on evidence that this is what customers want and what works for them.

Single View of the Customer

Where it adds value to improving the customer experience, we will identify the information we need to be able to proactively anticipate a customer's needs. We will gather information at an appropriate time and use this to form a picture of our overall relationship with that customer. This should help to reduce the customer's need to repeat information about themselves.

Self-Serve First

In line with customer expectations, we will enable customers to help themselves by offering more services that are relevant for self-service. The digital option should be our access channel of choice for the majority of services.

We do, however, recognise that there are customers who are not comfortable with this method of communicating so we will support them to make this shift or provide the option to access services in other ways.

OUR APPROACH

There are five strategic themes included in our approach to get us to where we want to be:

Channel Management

The Channel Management theme looks at which channels are right for delivering our services by identifying how customers want to access our services. We need to understand the increasingly diverse needs of customers in Sheffield so the services that we and our partners provide are designed to meet customer needs.

Understanding our customers' channel preferences is fundamental to how we structure our organisation and plan our service delivery.

Self-Service

Our customers want to be able to contact us at a time that suits them. They want to have the convenience of being able to contact us from a mobile phone or tablet. They expect simple, easy to use online services for the things that they contact us about the most.

We need to pro-actively reduce avoidable contact by providing information and services in the right way. Helping customers to help themselves will support us to improve service and reduce costs. All of this needs to be balanced with the cost of providing specific channels for specific customer segments.

Customer Identification Management

To enable self-service and ensure that the single view of a customer can be supported, customers need to be identifiable when they contact us — this is called Identity Management. For some services which provide personal or financial information, there needs

to be a secure means of managing their personal information. Our approach to Identity Management will define which services and transactions require customer identification and how this can support self-service.

A Single View of the Customer

This means being able to see all of a customer's interactions, across all channels, in one place — knowing what stage their request is at, so we can be responsive and informed.

The approach to having a 'single view' of the customer will allow us to understand the needs and values of our customers regardless of how they contact us or interact with our services.

The way we currently collect information about our customers is fragmented and individual services may hold information about a customer that is never shared.

We therefore need to define a minimum standard for capturing customer data and look at how we enable services, including our partners, to access or share that information to give us a true single view of every customer.

Our People

We need to define a set of standards for how we want all customer-facing staff across the entire organisation to operate and behave. We also need a customer / citizen charter which states our commitment to improving the customer experience and reflects the values in our Corporate Plan.

We want to create an ethos where employees are supported to be innovative and to continuously strive to improve service delivery to customers.

Page 18

Agenda Item 7



Report to Overview & Scrutiny Management Committee (OSMC) Thursday 1st December 2016

Report of: James Henderson, Director of Policy, Performance &

Communications

Subject: Performance Review – December 2016

Author of Report: Ben Arnold

ben.arnold@sheffield.gov.uk

0114 27 30239

The attached presentation will be used to provide Overview and Scrutiny Management Committee with an overall summary of Council performance as at December 2016.

The Scrutiny Committee is being asked to:

- Consider the data / information being presented and provide comment / feedback
- Identify any areas which require further consideration by OSMC or another scrutiny committee

This page is intentionally left blank

OSMC Performance Session – December 2016

Agenda

- Key Performance Indicators
- Performance Review 5 Priorities
 - In-Touch Organisation
 - Strong Economy
 - Thriving Neighbourhoods and Communities
 - Better Health and Wellbeing
 - Tackling Inequalities

EMT Key Performance Indicators - Overview

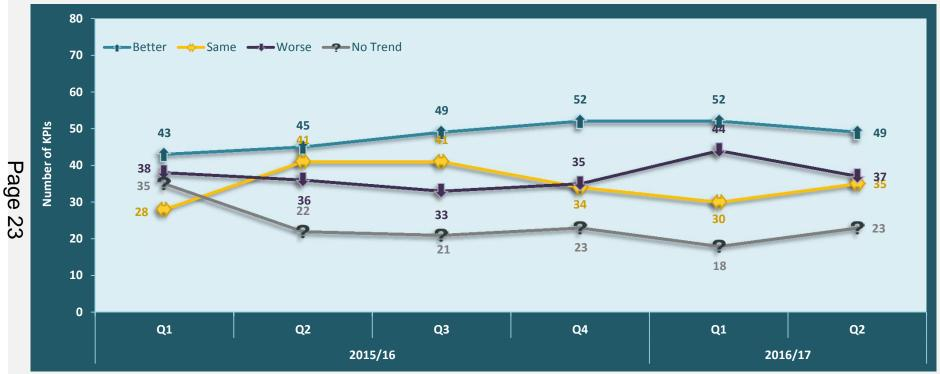
RAG Ratings - Q3 2015/16 to Q2 2016/17



- The RAG summary for the **144 performance measures** is shown on the above chart.
- 71% of measures were due to be updated this quarter.
- Of the 54 red measures, at least 22 (41%) have been red for their last four reporting cycles (quarterly, annual, etc.) and 3 have been declining (2 fit into both categories).

EMT Key Performance Indicators - Overview

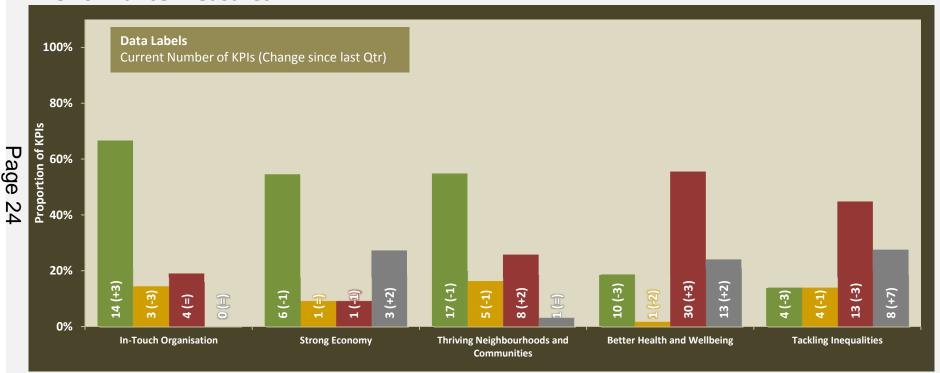
Trends - Q3 2015/16 to Q2 2016/17



- The direction of travel between Q1 and Q2 was relatively stable, with a fall in the number of measures either getting better or worse and an increase in the number that have remained the same.
- Of the 23 measures without a trend, just over half relate to measures that are new or under review.

EMT Key Performance Indicators - Overview

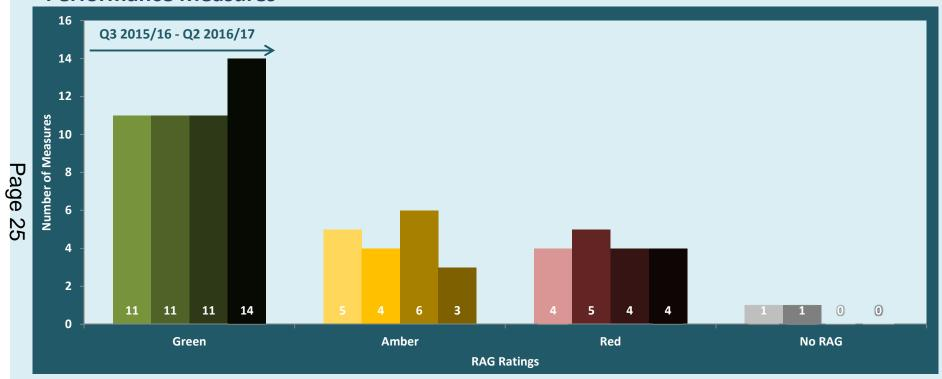
RAG Ratings – Q2 Priority Breakdown



- These charts show the RAG ratings broken down by Priority.
 - The data labels show the number of measures and the change since Q1.
- The main challenges continue to lie with Better Health and Wellbeing and Tackling Inequalities.
- The number of red measures in BHWB has increased by 3. The 30 red measures include all 27 measures that were red last quarter, with the addition of 2 that were previously amber and 1 that was green.
- The increase in the number of No RAG measures in Tackling Inequalities is largely due to a national change in the reporting of young people not in education, employment or training (NEET).

In-Touch Organisation

RAG Ratings



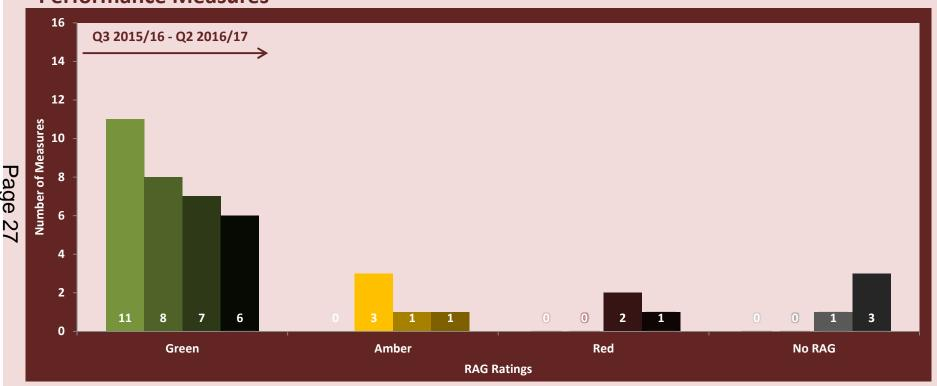
RAG Ratings – Key Performance Questions

Ke	ey Performance Question	RAGs – Measures and Actions								
1	Do we listen and respond appropriately?				2			1		2
2	Are we delivering efficient services to meet the diverse needs of the city and its residents?						12			4
3	Are we connected and working well within the Council and with others, making the best use of our shared intelligence?				2	2			1	1
4	Are we providing the conditions needed for our staff to perform at their best?							1		

age 26

Strong Economy

RAG Ratings



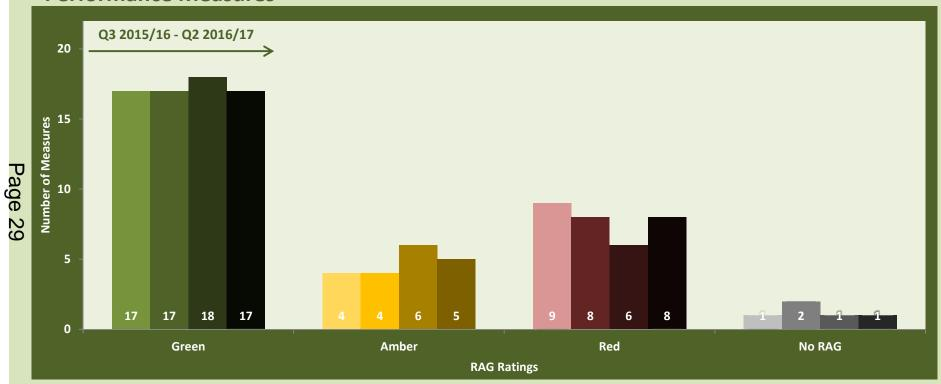
RAG Ratings – Key Performance Questions

Ke	ey Performance Question	RAGs – Measures and Actions								
1	Are we creating the conditions to attract investment and supporting businesses to start and grow?	5	4							
2	Are we making the most of our distinctive economic assets and strengths?	4 2	2							
3	Are we creating the right conditions for people and supporting them to gain the skills to contribute to, and benefit from, the local economy?	1 1	1							
4	Are we putting in place the infrastructure to future-proof the economy for the next 20 years?	1 2								

age zo

Thriving Neighbourhoods and Communities

RAG Ratings



Thriving Neighbourhoods and Communities

19 6 9 1

RAG Ratings – Key Performance Questions

Ke	ey Performance Question	RAGs	– Meas	ures and Act	tions	
1	Are all schools becoming great and inclusive schools?		1		2	
2	Do we make sure that the housing needs of Sheffield people are met?		2	1	4	
3	How effective is Local Transport?			7	1	3
4	How well do we manage the local environment?			6	2	2
5	Do our neighbourhoods feel safe with communities and people that get on well together?			2		1
6	Do our neighbourhoods have infrastructures of people, organisations and spaces that allow residents to come together as a community?				1	

Better Health and Wellbeing

RAG Ratings



Better Health and Wellbeing

2 30

RAG Ratings – Key Performance Questions

Ke	ey Performance Question	RAGs – M	easu	res and	Actions		
1	Do we ensure that children have a great start in life?	5			8		8
2	Do we support children and young people to fulfil their potential?	1		2		3	
3	Do we support people to stay healthy and well?	1	2			9	
4	Do we support people regain their health and wellbeing when they need it?	1			2		1
5	Do we ensure there are good quality, innovative, value for money care and support services available for the people of Sheffield?	2			5		1
6	How do we support people to be in control of their care and support and have genuine voice and influence over the things that affect them?		i		4		

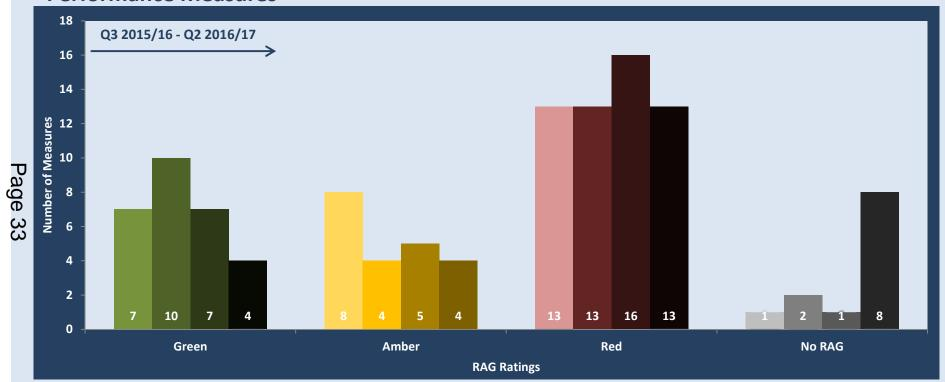
Page 32

Tackling Inequalities

5 4 13 8

RAG Ratings

Performance Measures



Tackling Inequalities

5 4 13 8

RAG Ratings – Key Performance Questions

Ke	ey Performance Question	RAGs – Measures and Actions
1	How well are we performing our leadership role in reducing inequality in the city?	1
2	How well are we supporting children and young people to reduce the likelihood of them living their adult lives in poverty?	2 1 6 7
3	Are we helping to build an inclusive economy based on fair access to decent jobs and helping adults overcome barriers to gaining skills and employment?	2 1 3 1
4	Are we performing our role in mitigating the worst effects of poverty?	1 2 3

EMT Key Performance Measures and Actions

RAG Ratings for Q2 2016/17

In-Touch Organisation					
1. Do we listen and respond appropriately?	RAG	Trend	Period	Target	Actual
Measures					
% of FOI requests responded to within the statutory timescales	Green	4 •	Q2 2016/17	95	99
Average time to respond to Ombusdsman Complaints	Green	♦	Q2 2016/17	28	21
Average number of days to process new benefits claims	Amber	V	Q2 2016/17	26	27
% of Customers who resolved their enquiry on-line	Red	4 }	Q2 2016/17	70	52
% of customers satisfied with Council's website	Red	X	Q2 2016/17	70	47

2. Are we delivering efficient services to meet the diverse needs of the city and its residents?

Measures

Unavailability of ICT services to users across 5 key applications	Green	~	2014/15	0.25	0.02
Percentage of end users who are able to access the network and systems remotely	Green	~	2014/15	32.5	39.4
Capital Receipts delivered (£m)	Green	~	Q2 2016/17	4.60	9.40
In-year business rate collection	Green	4 🕨	Q2 2016/17	56.50	56.57
% of sundry debtors accounts paid within 60 days	Green	4 🕨	Q2 2016/17	90	91
% of undisputed creditor invoices paid within 30 days	Green	4 🕨	Q2 2016/17	90.0	90.6
Average satisfaction with overall service (out of 10)	Green	4 •	Q2 2016/17	8.0	8.0
% rent collected	Green	4 🕨	Q2 2016/17	99.76	99.85
Total arrears owed by current and former tenants (£m)	Green	4 🕨	Q2 2016/17	11.20	11.10
Workplace - accommodation cost per FTE	Green	4 🕨	Q2 2016/17	2,321	2,321
% of our Revenue and Benefits customers have been satisfied with the service they receive	Green	×	2015/16	75	75
Average satisfaction with value for money for rent (out of 10)	Amber	~	Q2 2016/17	8.0	7.9
In year plus 2 Council Tax collection	Amber	4)	Q2 2016/17	97.03	96.64

Actions

All major projects/programmes/contracts/partnerships are provided with structured financial direction, challenge, and support, taking account of the Council's current and anticipated budget affordability	Green
Complete review of all contractual Capita KPI's	Amber
Review current household waste recycling centre allocation and explore the feasibility of developing new sites	Amber

3. Are we connected and working well within the Council and with others, making the best use of our shared intelligence?

% of threatened Judicial Reviews that have proceeded to issue (Legal Services)	Green	~	Q2 2016/17	30	-
% of change activities on the Landscape of Change with no clear benefits	Red	×	Q2 2016/17	30	50
Actions					

Roll-Out of new executive decision making processes	Green
Produce and embed quality change standards across the organisation	Amber

4. Are we providing the conditions needed for our staff to perform at their best?

Measures

Average days per employee (fte) lost to sickness absence	Red	×	Q2 2016/17	4.37	6.01

Strong Economy

1. Are we creating the conditions to attract investment and supporting businesses to start and grow?

grow?	RAG	Trend	Period	Target	Actual
Measures					
Number of business engagements generated by the Business Gateway	Green	✓	Q2 2016/17	1,250	1,520
% of pre start business that formally establish their business and are surviving 12 months later	Green	~	Q2 2016/17	60.0	72.0
% of pre start businesses accessing the Gateway programme that convert into business starts	Green	~	Q2 2016/17	25.0	61.0

Actions

Delivery of the Flood Management Plan - investment programme	Green
University Campus SCRIF Works	Green
Claywheels Lane SCRIF Works	Amber
Knowledge Gateway SCRIF Works	Amber
Development of a long term industrial strategy for the Sheffield City Region branded as the UK's Advanced Manufacturing Innovation District	Amber
To provide sustainable and competitive markets that are financially viable and well managed.	Amber

2. Are we making the most of our distinctive economic assets and strengths?

Measures

Hotel room rate Rev PAR	Green	~	Q2 2016/17	38.90	41.58
Cumulative total value (£m) of the Ambassador Programme to the City (value of business secured as a direct result of the programme)	Green	~	Q2 2016/17	18.00	20.30
Value (£m) of business tourism - conferences and events (Sheffield)	Red	×	2015	129.3	106.5
Number of visits per 1000 head of population to SCC cultural funded venues	No RAG	?	Q2 2016/17	2,200	Missing
Number of visits per 1000 head of population to SCC funded sporting venues and activities	No RAG	?	Q2 2016/17	2,302	Missing

Actions

Delivery of Outdoor Economy Strategy	Green
To operationally deliver any events that emerge from the major events strategy and also have a responsibility for delivery of community events	Green
City Centre Masterplan Refresh	Red

3. Are we creating the right conditions for people and supporting them to gain the skills to contribute to, and benefit from, the local economy?

Number of graduates placed with local SMEs under RISE Programme	Green	✓	Q2 2016/17	30	66
Percentage of the Sheffield working age population qualified to at least Level 3	Amber	4 •	2015	58.7	56.8
Percentage of 16-17 years olds taking up apprenticeships	No RAG	~	Q2 2016/17	Missing	6.6

4. Are we putting in place the infrastructure to future-proof the economy for the next 20 years?

Actions

High Speed 2 economic case	Green
Delivery of the Transport Capital Programme	Amber
Develop a corporate Infrastructure Delivery Plan	Amber

Thriving Neighbourhoods and Communities					
1. Are all schools becoming great and inclusive schools?	RAG	Trend	Period	Target	Actual
Measures					
Described of control of color described on the state of	Cusar	4 6	02 2046/47	04	400

Percentage of special schools judged good or better	Green	 	Q2 2016/17	91	100
Percentage of secondary schools judged good or better	Amber	()	Q2 2016/17	74	74
Percentage of primary schools judged good or better	Amber	4 🕨	Q2 2016/17	83	83

2. Do we make sure that the housing needs of Sheffield people are met?

Measures

Percentage of Major Planning Applications determined in under 13 weeks	Green	~	Q2 2016/17	81.0	90.0
Net housing completions per year	Green	4 🕨	2015/16	1,425	1,765
Sheffield Housing Company House Completions	Red	~	Q2 2016/17	49	34
Number of deliverable homes as a percentage of the 5-year housing requirement	Red	~	2015/16	100	93
No. of Homes Acquired for Council Housing	Red	×	Q2 2016/17	60	48
No. of affordable homes built or acquired	Red	×	Q2 2016/17	108	87

Actions

Draft and adoption of a new Sheffield Local Plan

Amber

3. How effective is Local Transport?

Measures

Overall satisfaction with traffic levels and congestion	Green	~	2015	46.2	47.6
The number of people killed or seriously injured (KSI) in the calendar year	Green	~	2015	177	142
Number of recording stations when the standard for Nitrogen Dioxide levels are exceeded	Green	~	2015	6	6
The number of days per year (for the 24 hours standard) where the prescribed levels for particulate matter (PM10) are exceeded	Green	~	2015	12	7
Percentage of journeys by walking	Green	~	2015	8.0	8.3
User satisfaction with highway condition	Green	4 •	2015	28.0	30.8
Percentage of journeys by public transport	Amber	~	2015	28.7	27.4
Percentage of journeys by cycling	Red	×	2015	2.0	0.7
Total number of bus passengers (millions)	Red	?	2015	59.09	54.70

Actions

Delivery of the Street Ahead programme	Green
Refresh of the Air Quality Action Plan	Red

4. How well do we manage the local environment?

Measures

% of public open space sites in Sheffield managed to the Sheffield Standard	Green	✓	2015/16	56	56
Total number of flytipping incidents	Green	~	Q2 2016/17	5,500	3,082
% of household waste treated at energy recovery facility	Green	←	Q2 2016/17	63.0	65.6
Average satisfaction with shared green areas (out of 10)	Green	←	Q2 2016/17	7.6	7.8
Number of food premises rated 0-2	Green	×	Q2 2016/17	190	168
The number of Green Flag quality awards accredited to parks and green spaces in Sheffield (National Excellence Standard & Community Awards)	Green	×	2016/17	13	13
Kgs of waste per household in the city per year	Amber	♦	Q2 2016/17	417	419
% of household waste recycled	Amber	♦	Q2 2016/17	26.80	25.82
% of household waste composted	Red	~	Q2 2016/17	8.78	7.10
% of household waste sent to landfill	Red	×	Q2 2016/17	0.74	1.47

5. Do our neighbourhoods feel safe with communities and people that get on well together?

Measures

Sexual Abuse: Number of victims receiving counselling	Green	V	Q2 2016/17	40	66
Domestic Abuse: Number of referrals to the Multi Agency Risk Assessment Conference (MARAC)	Green	?	Q2 2016/17	462	465
No. of households reporting ASB at least once in the last 12 months	No RAG	?	Q2 2016/17	9,504	Missing

6. Do our neighbourhoods have infrastructures of people, organisations and spaces that allow residents to come together and 'be' a community?

Actions

To operationally deliver any events that emerge from the major events strategy and also have a responsibility for delivery of community events	Green
Two New sports Facilities opened in North and South of city	No RAG

Better Health and Wellbeing 1. Do we ensure that children have a great start in life? **RAG** Trend Period Target Actual Measures Attainment gap of lowest achieving 20% at Early Years Foundation Stage Green 2015/16 35.0 31.6 Rate of special school fixed-term exclusions Green HT1-6 2015/16 14.2 1.8 64.0 68.6 % achieving a good level of development at the end of Foundation Stage 2015/16 Q4 2015/16 52.0 52.2 Breastfeeding rate at 6-8 weeks Green **←** ▶ HT1-6 2015/16 Rate of special school permanent exclusions Green Primary persistent absence HT1-2 2015/16 3.4 10.3 Red Secondary persistent absence Red V HT1-2 2015/16 5.4 13.8 Percentage of women smoking at the time of delivery Red × Q1 2016/17 10.0 13.1 All pupils: percentage achieving 5+ A*-C (including English and maths) at KS4 2015/16 60.0 Red X 52.8 × HT1-6 2015/16 0.01 0.08 Rate of primary permanent exclusions Red Rate of secondary permanent exclusions Red X HT1-6 2015/16 0.10 0.46 Red X HT1-6 2015/16 0.8 2.3 Rate of primary fixed-term exclusions Rate of secondary fixed-term exclusions X HT1-6 2015/16 6.9 17.2 Red ? Q1 2016/17 83.0 % of childminders judged good or better by Ofsted No RAG Missing % of pupils achieving expected standard in reading at end of KS1 No RAG ? 2015/16 Missing 71.0 ? % of pupils achieving expected standard in writing at end of KS1 No RAG 2015/16 Missing 65.0 ? 2015/16 % of pupils achieving expected standard in maths at end of KS1 No RAG Missing 71.0 ? % of pupils achieving expected standard in reading, writing and maths at end of KS2 No RAG 2015/16 Missing 51.0 Average Attainment 8 score per pupil No RAG ? 2015/16 Missing 48.1 ? No RAG 2015/16 19.2 Missing Percentage of children in care achieving the expected standard in reading, writing and maths at KS2 ? Average Progress 8 score per pupil No RAG 2015/16 Missing 0.0

2. Do we support children and young people to fulfil their potential?

M				

Percentage of LAC with a permanence outcome	Green	Y	Q2 2016/17	38.0	41.9
Average time between children entering care before they are placed for adoption (3 year average) (days)	Red	4 >	Q2 2016/17	480	525
Average time between placement order and match to adoptive carers (3 year average)	Red	4 •	Q2 2016/17	234.0	296.0
Percentage of children in care achieving 5+ A*-C (including English and maths) at KS4	No RAG	~	2015/16	Missing	20.5
SEN: percentage achieving 5+ A*-C (including English and maths) at KS4	No RAG	4 •	2014/15	Missing	18.6
Percentage of young people in Year 10 who feel sad or depressed	No RAG	?	2015/16	Missing	Missing

3. Do we support people to stay healthy and well?

Measures

% of people who use services who say that those services help them feel safe	Green	~	2015/16	83.9	87.2
Mortality from causes considered preventable (female) - PHOF 4.03	Amber	~	2014	138.4	145.6
Emergency admissions for acute conditions that should not usually require hospital admission, per 100,000	Red	~	Q4 2014/15	324.9	344.4
Alcohol related admissions to hospital per 100K population	Red	~	2014/15	641.0	701.0
% of people who use services who feel safe	Red	4 •	2015/16	66.0	62.5
Mortality from causes considered preventable (male) - PHOF 4.03	Red	4 •	2014	230.1	258.1
Average number of portions of fruit consumed daily - PHOF 2.11ii	Red	×	2015	2.5	2.4
No. of private sector homes made safer by action on category 1 hazards/statutory nuisance	Red	×	Q2 2016/17	225	172
Smokefree Service: Number of 4-week smoking quits delivered	Red	×	Q2 2016/17	587	434
Average number of portions of vegetables consumed daily - PHOF 2.11iii	Red	×	2015	2.3	2.1
Percentage of people participating in at least 1 x 30 minutes of sport and active recreation (14 years and over)	Red	×	2015	39.5	36.4

Actions

Play a pivotal SCC role to influence and drive the Move More - Do Something City Strategy for physical activity

Amber

4. Do we support people regain their health and wellbeing when they need it?

Homeless acceptances per 1000 households	Green	~	Q2 2016/17	1.00	0.84
Proportion of older people who were still at home 91 days after discharge from hospital into reablement/rehabilitation services	Red	×	Q2 2016/17	85.3	77.5
Permanent admissions of older people (aged 65 and over) to residential and nursing care homes, per 100,000 population	Red	×	Q2 2016/17	755	940
Adults Access/Prevention & reablement success - proportion of customers going onto a full assessment	No RAG	?	Q2 2016/17	Missing	32.0

5. Do we ensure there are good quality, innovative, value for money care and support services
available for the people of Sheffield?

NЛ	2	c	 10	Δ	c

Average number of days to complete Adult Social Care assessments	Green	~	Q2 2016/17	28	20
Average number of days to complete and agree the support plan after the Adult Social Care assessment	Green	×	Q2 2016/17	28	18
Adults receiving a review as a % of those receiving a service	Red	4 •	Q2 2016/17	72	54
Average number of days to respond fully to Adult Social Care complaints	Red	×	Q2 2016/17	50	93
Overall satisfaction of people who use services with their care and support	Red	×	2015/16	66.3	52.2
Care & Support forecast end of year budget position	Red	×	Q2 2016/17	-	4.40
Gross purchasing budget (including MH) - forecast end of year budget position	Red	×	Q2 2016/17	-	8.40
Delayed transfers of care per 100,000 population	No RAG	×	Q2 2016/17	Missing	26.30

6. How do we support people to be in control of their care and support and have genuine voice and influence over the things that affect them?

Measures

The proportion of people who use services who find it easy to find information about support (ASCOF 3D)	Red	4 •	2015/16	74.7	66.7
Proportion of people using adult social care services who have control over their daily life (ASCOF 1B)	Red	×	2015/16	76.7	71.6
Proportion of people who use services who reported that they had as much social contact as they would like (ASCOF 1i)	Red	×	2015/16	44.2	40.0
% adults in contact with secondary mental health services living independently, with or without support	Red	×	2015/16	85.0	69.4

Tackling Inequalities

1. How well are we performing our leadership role in reducing inequality in the city?	RAG	Trend	Period	Target	Actual
Measures					
% of police detections for hate crime resulting in an effective response (12 month period)	Red	×	Q2 2016/17	32	18

2. How well are we supporting children and young people to reduce the likelihood of them living their adult lives in poverty?

Percentage of young offenders who reoffend	Green	•	Q2 2016/17	36.0	31.8
16-24 unemployment rate %	Green	✓	Q1 2016/17	21.6	21.2
Percentage of 19 year olds qualified to level 3	Amber	✓	2015	55.5	55.4
Rate of 10-17 year olds entering the criminal justice system for the first time (per 100,000 pop)	Red	~	Q2 2016/17	201.5	227.0
Number of 18-24 year olds securing sustainable employment across the city-region as a result of Ambition SCR	Red	~	Q2 2016/17	601	441
FSM6: percentage achieving L4+ in reading, writing and maths at KS2	Red	✓	2014/15	72.0	67.3
The attainment gap between FSM6 pupils and the rest at Foundation Stage profile	Red	4 •	2015/16	11.0	18.2
Percentage of care leavers aged 17-21 in EET	Red	×	Q2 2016/17	60.0	30.5
FSM6: percentage achieving 5+ A*-C (including English and maths) at KS4	Red	×	2014/15	43.0	30.3
Percentage of 16-18 year olds who are NEET	No RAG	?	Q2 2016/17	5.6	Missing
Percentage of 16-18 year old teen mothers who are in EET	No RAG	?	Q2 2016/17	25.0	Missing
Percentage of 16-18 year old LDD who are in EET	No RAG	?	Q2 2016/17	91.0	Missing
Number of ASB incidents reported with a youth qualifier	No RAG	?	Q2 2016/17	Missing	Missing
Percentage of 16-18 year olds supported by YJS who are in EET	No RAG	?	Q2 2016/17	62.0	Missing
Percentage of 16-18 year olds who are 'Not Known'	No RAG	?	Q2 2016/17	4.6	Missing
ECM survey: Percentage of Y10 pupils reporting that they take part in adult-supervised out of school activities.	No RAG	?	2015/16	Missing	Missing

3. Are we helping to build an inclusive economy based on fair access to decent jobs and helping adults overcome barriers to gaining skills and employment?

Measures

% of 16-64 year olds with no qualifications	Green	✓	2015	10.1	10.0
Percentage of working age people claiming out-of-work benefits	Green	4 •	Q1 2016/17	10.4	10.3
20th percentile hourly pay - gross	Amber	~	2015	7.85	7.71
% of adults with learning disabilities in paid employment (ASCOF 1E)	Red	~	Q2 2016/17	6.3	3.5
Working age unemployment rate %	Red	4 •	Q1 2016/17	8.1	8.7
% adults in contact with secondary mental health services in paid employment	Red	×	2015/16	6.00	5.30
Percentage of households with an income less than 60% of the national median	No RAG	?	2015	Missing	Missing

4. Are we performing our role in mitigating the worst effects of poverty?

Measures

Percentage of crisis loan applications processed within 2 days	Amber	4 🕨	Q2 2016/17	100	98
Percentage of Community Care Grant decisions made within 15 days	Amber	4 •	Q2 2016/17	100	99
Percentage of adults who have not used the internet in the last three months	Red	✓	2015/16	13.5	15.7
No. of Homes Acquired for Council Housing	Red	×	Q2 2016/17	60	48
No. of affordable homes built or acquired	Red	×	Q2 2016/17	108	87

Actions

Review our Council Tax Support scheme and review how much we put into the hardship fund annually	Green
--	-------

This page is intentionally left blank



Report to Overview & Scrutiny Management Committee (OSMC) Thursday 1st December 2016

Report of: Policy & Improvement Officer

Subject: Draft OSMC Work Programme 2016/17

Author of Report: Diane Owens, Policy and Improvement Officer

diane.owens@sheffield.gov.uk

0114 273 5065

The latest draft of the work programme is attached at Appendix 1.

The work programme aims to focus on a small number of issues in depth. It remains a live document throughout the year and is brought to each committee meeting.

The Scrutiny Committee is being asked to:

 Note the contents of the work programme and provide any comment / feedback

Overview & Scrutiny Management Committee (OSMC) Draft Work Programme 2016-17

Chair: Cllr Tony Damms

Meeting Papers on SCC Website Meeting day/ time: Thursday 10am-1pm

Please note: the work programme is a live document and so is subject to change.

Topic	Reasons for selecting topic	Lead Officer/s	Agenda Item/ Briefing paper
23rd February 2017		Alice	
Budget proposal D മ മ മ	To consider the Council's budget proposal in advance of Cabinet.	Eugene Walker, Acting Executive Director of Resources Other attendees tbc.	Single Agenda Item
Praft Work Programme 2016-17	To consider and discuss the committee's work programme for 2016/17.	Diane Owens, Policy & Improvement Officer Alice Nicholson, Policy & Improvement Officer	Agenda Item
Issues to raise from other Scrutiny Committees	To receive any updates from scrutiny chairs.	Scrutiny Chairs	Standard agenda Item

Briefing Paper	To provide an update on Sheffield City	Laurie Brennan, Policy &	Standard agenda
Sheffield City Region Devolution Update	Region Devolution.	Improvement Officer	Item
Briefing Paper	An overview of feedback given via the	Diane Owens, Policy &	Briefing Paper
Public feedback on Scrutiny	public feedback forms	Improvement Officer	
		Alice Nicholson, Policy &	
		Improvement Officer	

Selecting Scrutiny topics

This tool is designed to assist the Scrutiny Committees focus on the topics most appropriate for their scrutiny.

Public Interest

The concerns of local people should influence the issues chosen for scrutiny;

Ability to Change / Impact

Priority should be given to issues that the Committee can realistically have an impact on, and that will influence decision makers;

Performance

Priority should be given to the areas in which the Council, and other organisations (public or private) are not performing well;

• **E**xtent

Priority should be given to issues that are relevant to all or large parts of the city (geographical or communities of interest);

• Replication / other approaches

Work programmes must take account of what else is happening (or has happened) in the areas being considered to avoid duplication or wasted effort. Alternatively, could another body, agency, or approach (e.g. briefing paper) more appropriately deal with the topic

Other influencing factors

- Cross-party There is the potential to reach cross-party agreement on a report and recommendations.
- Resources. Members with the Policy & Improvement Officer can complete the work needed in a reasonable time to achieve the required outcome